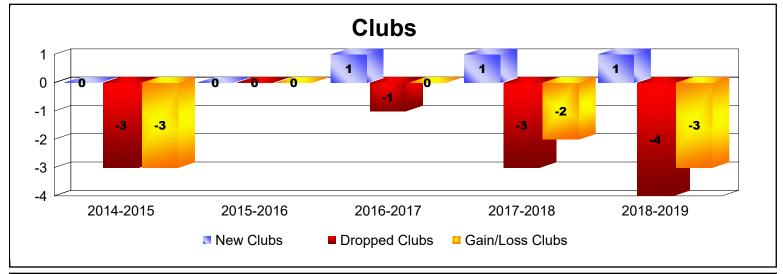
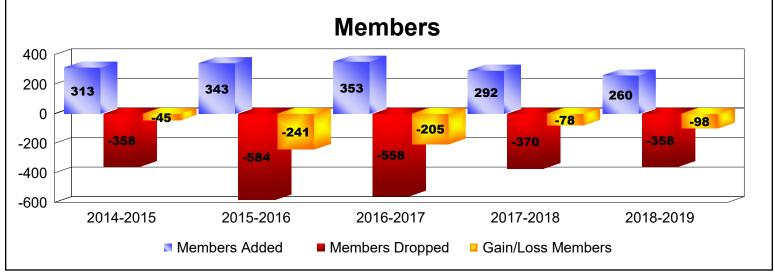
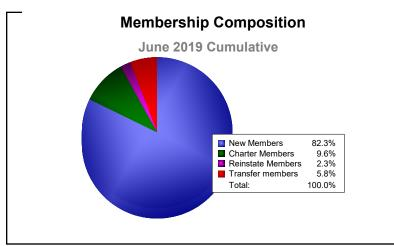
District 333 C

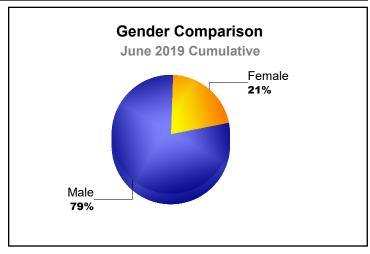
As of June 2019 Cumulative

Year	New Clubs	Dropped Clubs	Gain/ Loss Clubs	New Members	Charter Members	Reinstate Members	Transfer Members	Total Member Added	Total Members Dropped	Gain/ Loss Members
2014-2015	0	-3	-3	310	0	2	1	313	-358	-45
2015-2016	0	0	0	327	0	11	5	343	-584	-241
2016-2017	1	-1	0	309	25	12	7	353	-558	-205
2017-2018	1	-3	-2	255	28	5	4	292	-370	-78
2018-2019	1	-4	-3	214	25	6	15	260	-358	-98
Average	1	-2	-2	283	16	7	6	312	-446	-133









MBR0065 Page 1 of 1 10/23/2019 1:29:18PM